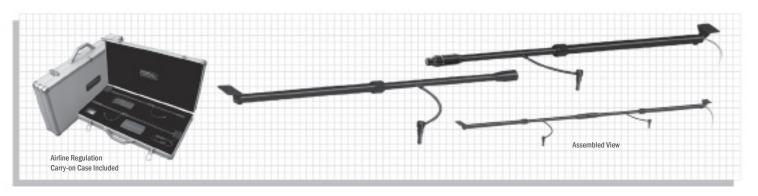


PM40T Touring PianoMic[™] System

40kHz Random Incidence High Definition Microphones



- Touring Model PianoMic[™]System in an airline carry-on case.
- The Ultimate in Piano Miking
- 40kHz High Definition, Random Incidence Microphones
- Invisible from Outside the Piano
- Incredible Gain before Feedback
- Sounds Amazing with Piano Lid Up or Down
- Virtually No Leakage from Surrounding Instruments
- Quick, Simple and Easy Setup

Architectural & Engineering Specifications

40kHz Random Incidence Omni

The microphone shall contain a matched stereo pair of back-electret condenser type elements with a wide-range uniform frequency response of 9Hz to 40kHz. The microphone shall be calibrated for random-incidence response for a diffuse sound field operation. The microphone shall have omnidirectional polar characteristics uniform in all planes, with no more than 5dB deviation from on-axis response at any angle of incidence at 10kHz. The microphone shall have an output level of 15 mV/Pa. The microphone shall have an impulse response with the rise time no longer than 20 microseconds, and total settling time, including the rise time, no longer than 100 microseconds. The microphone shall accept sound pressure levels up to 148 dB producing no more than 3% THD. The microphone elements shall be mounted on flexible necks no shorter than 4 in. (10cm) and attached to an expandable rod with minimum length no more than 46 in. (115cm) and maximum length no less than 60 in. (150cm). Expandable rod breaks down in two parts to store in an airline size carry-on case. The microphone shall require 24 - 48V phantom power. The microphone shall be made of metal with black finish. The Earthworks PM40T is specified.

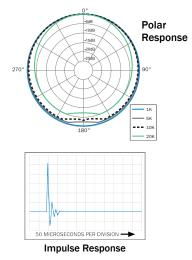


Conventional Methods of Piano Miking

To date, the numerous methods of miking a piano have all been less than ideal. Such conventional methods include placing a microphone inside the piano on a pillow, or mounting microphones on mic booms and extending them into the piano. Other approaches involve pressure-zone microphones mounted inside the piano, various types of electromechanical pickups in addition to mounting conventional microphones inside the piano with clamps on the piano frame or suction cups stuck to the piano lid. Not only are these mounting methods less than ideal, there are far more important issues affecting the sound. Contact pickup devices or other types of electromechanical pickup methods typically sound muddy and have no real detail or transparency in the sound. When miking pianos for sound reinforcement systems, cardioid microphones are typically chosen in an effort to provide ample gain before feedback. However, the proximity effect of cardioid microphones will create an undesired low-frequency boost. When using conventional microphones there is always the problem with gain before feedback in addition to leakage from other instruments into the piano microphones.

PM40T - The Ultimate Solution in Miking Pianos for Live Performance and Touring

The original PM40 PianoMic[™] System was designed for fixed installations in churches, recording studios and performing arts centers. The many benefits of the PM40 were quickly realized by musicians performing in concert venues and touring sound companies. The original PM40 was not collapsible and comes in



a carrying case that is too long for an authorized airline carry-on. To provide a better solution for touring professionals, Earthworks engineers designed the PM40T (touring model) that is collapsible and fits in a smaller case that is ideal for airline carry-on.

The New Earthworks Approach

The PM40T and the original PM40 have been an instant success in churches, recording studios and for live performances. Touring musicians, recording studios and churches are able to get a piano sound that is far better than ever before, with an incredible amount of gain before feedback. The PianoMic[™] microphones are not visible from outside the piano and there is virtually no leakage of other instruments into

_ Specifications

Frequency Response:	9Hz - 40kHz
Polar Pattern:	Omnidirectional (random incidence)
	, ,
Sensitivity:	15mV/Pa (-36 dBV/Pa)
Power requirements:	24-48V Phantom, 10mA
Peak Acoustic Output:	148 dB SPL
Output:	XLR-3 (pin 2+)
Min. Output Load:	600 ohms (pins 2 & 3)
Noise:	22dBA
Mic Gooseneck Length:	4.875" (12cm)
Rod Length Assembled:	64"(160cm) fully extended
-	46"(115cm) fully collapsed
Rod Length Separated:	23"(58.4cm) fully collapsed
Carrying Case :	24.5"x12.5"x4"
, ,	(619x317x100 cm)
Product Weight:	6 lbs. (2.7 kg)
Shipping Dimensions:	26"x18"x8" (66x46x20 cm)
Shipping Weight:	13 lbs. (6 kg)

Turn over page for additional information 🔔

The Ultimate Piano Microphone System That Will Change Piano Miking Forever

the piano microphones. Live sound and recording engineers were astounded – they could now record acoustic piano in the same room simultaneously with other instruments. They all said that the PianoMic[™] System is incredible, hands down! When miking pianos in churches, live performance, performing arts centers or recording studios, you will be amazed when you hear the new Earthworks High Definition PianoMic[™] System in action.

Random Incidence


High Definition Microphones™

The heart of the PianoMic System is two Random Incidence omnidirectional 40kHz High Definition Microphones[™] with a frequency response from 9Hz to 40kHz, incredible impulse response and very short diaphragm settling time. When microphones are placed inside a piano they are within a sound field that has multiple sound sources: i.e. every string, the sound board, multiple reflections of the sound from the sound board, the sides and the lid of the piano. All these make a piano sound louder than a loud pipe organ, and there was even more gain available before reaching feedback. These tests also showed that feeding the piano sound into choir monitor speakers would produce far more sound level than the choir members could stand without being anywhere near a level that would cause acoustic feedback.

Virtually No Leakage of Sounds from Outside the Piano

One might ask, "How can you use omni microphones and have essentially no leakage of sounds from outside the piano?" There are two important elements in the answer: (1) the microphones are placed inside the piano shell and are somewhat isolated from sounds outside the piano; (2) microphones are placed 3 to 6 inches above the piano strings, making the sound level of the piano picked up by the microphones phenomenally louder than sounds coming from outside the piano. Therefore any outside leakage picked up in the piano mics is dramatically lower in level than the sound

the microphones facing the keyboard or with the microphones facing away from the keyboard (as illustrated in Figures 1-A and 1-B). This flexibility allows a wide range of microphone placement options using the PianoMic™ System. As various makes and models of pianos differ in their size and construction, the highly adaptable PianoMic[™] System will provide you with optimum results on any grand piano. The center section of the tube can be moved as much as eight inches to the left or the right if you desire to favor either the low or high strings of the piano (see Figures 2-A and 2-B). In addition, the flex arms allow the microphone heads to move approximately four inches to the left or right (see Figure 3-A) as well as up or down (closer or further from the strings, see Figure 3-B). This illustrates the versatility of the PianoMic[™] System and the ease with which it can be adjusted. The innovative PM40T PianoMic™ System incorporates all of the Earthworks High Definition Microphone[™] proprietary technologies and some new ones. The PianoMic™ System is a dream come true for live sound and recording applications. Call us and request a free demonstration of the PianoMic at your facility, so you can hear this incredible piano microphone system for yourself. You will be impressed!



sound sources and reflections produce sound waves that arrive at the microphones from all directions. This is called a diffused sound field, and the PianoMic System[™] High Definition Random Incidence Microphones are designed to perform optimally within such diffused sound field. In addition, these omni microphones have no proximity effect and the sound will remain the same (no increase or decrease in low frequency levels) no matter how close or how far the microphones are from the piano strings or sound board. When these technologies are combined, you can enjoy exceptional sound quality with the piano lid either up or down.

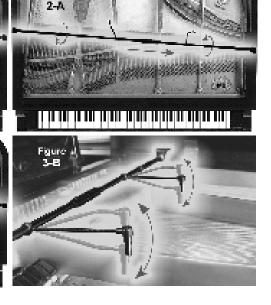
Incredible Gain Before Feedback

The large amount of gain before feedback is achieved because the microphones are placed very close to the sound source and are within the sound field of the piano. When we first tested the PianoMic System in a church sound reinforcement system, we were able to of the piano itself.

Quick, Simple and Easy to Set Up

The PianoMic[™] System works differently from any other microphone approach used on piano in that it uses an adjustable telescoping tube that is supported by the sides of the piano case. The telescoping tube can be adjusted to any length from 46 to 64 inches to easily accommodate any type of grand piano. The support arms that sit on the side of the piano case are smooth with a protective coating that will not harm the finish of the piano. They are less than 1/8-inch thick, so the piano lid can be easily closed on top of them with absolutely no danger of stressing the piano lid hinge. The telescoping tube spans across the piano lid hinge. The telescoping tube spans across the piano over the strings and can be moved so the two microphones can be placed close to the dampers (see Figure 1-A) or further away from the dampers (see Figure 1-B).

The telescoping tube can be placed on the piano with





Earthworks, Inc. • 37 Wilton Rd. • Milford, NH 03055 Phone: (603) 654-2433, ext 114 • Fax: (603) 654-6107 sales@earthworksaudio.com • earthworksaudio.com